California's 23rd DISTRICT

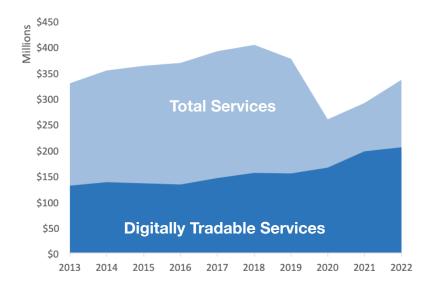
U.S. Services Supply the World

CA-23 has seen a rise in services exports, boosting economic growth and jobs. Services exports have nearly recovered from Covid-related declines. In 2022, the U.S. services trade surplus was \$232 billion.

U.S. services industries are the most competitive and innovative in the world. They provide new economic opportunities and contribute to the successful production of manufacturing and agriculture in the United States and abroad.

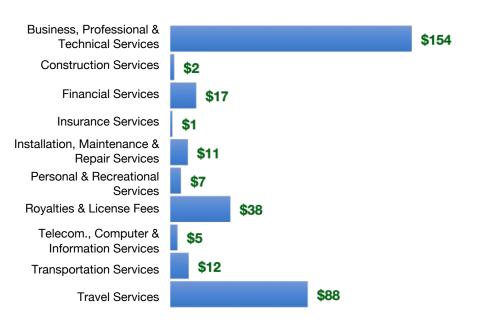
Type	2013	2019	2020	2022
Total Services	\$329M	\$376M	\$259M	\$336M
Digitally Tradable	\$131M	\$154M	\$165M	\$204M

CA-23 Services Exports



CA-23 Services Exports Support 2,410 Jobs, Including 1,350 from Digitally Tradable Services

CA-23 Services Exports by Sector, 2022 (\$ millions)



^{*} Sources: National data from the U.S. Bureau of Economic Analysis, state export and jobs data from Trade Partnership Worldwide. "IPEF" includes the participants as of launch on July 1, 2024.

Copyright 2024. The Coalition of Services Industries. All rights reserved.

CA-23 Services Exports to Select Markets, 2022

To China: \$18 million in services exports

supporting 130 jobs

To Canada: \$28 million in services exports

supporting 210 jobs

To Mexico: \$22 million in services exports

supporting 180 jobs

CA-23 Digital Services Exports to Select Markets, 2022

To EU: \$68 million in services exports

supporting 450 jobs

To UK: \$18 million in services exports

supporting 120 jobs

To Africa: **\$3.1 million** in services exports

supporting 20 jobs

To IPEF*: \$33 million in services exports

supporting 230 jobs

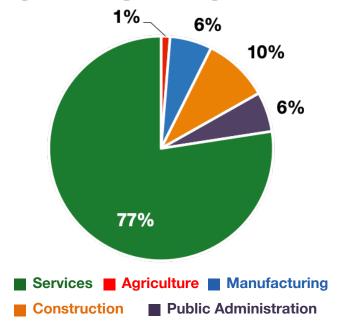
For more information on all 50 states, please visit servicescoalition.org/exports or email admin@uscsi.org

California's 23rd DISTRICT

Services Fuel U.S. Jobs and Growth

Services fuel America's economic growth and jobs, generating more than 77 percent of employment in the United States and 68 percent of GDP. Services are a major component of the manufacturing and agricultural sectors, and they boost the competitiveness of those sectors.

In CA-23, services accounted for 77 percent of all jobs in 2022. The top services sector for employment was educational services, and health care and social assistance, which alone employed 65,500 CA-23 workers.



CA-23 Services Industries Employ **226,500** Workers

CA-23 Jobs by Sector and Services Subsector, 2022

Agriculture, Forestry, & Mining	3,800
Construction	27,700
Manufacturing	17,700
Public Administration	16,800
Total Services	226,500
Wholesale Trade	7,800
Retail Trade	35,700
Transportation, Warehousing, & Utilities	31,900
Information	3,000
Finance, Insurance, & Real Estate	11,400
Professional, Scientific, & Management	26,300
Education, Health Care, & Social Assistance	65,500
Arts, Entertainment, Accommodation, & Food	30,800
Other Services	14,000