

SERVICES U.S. SERVICES EXPORTS INDUSTRIES

VERMONT

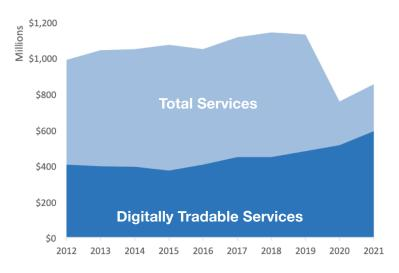
U.S. Services Supply the World

Vermont has seen a rise in services exports, boosting state economic growth and jobs. Despite some Covid-related export declines, the U.S. services trade surplus was \$245 billion in 2021.

U.S. services industries are the most competitive and innovative in the world. They provide new economic opportunities and contribute to the successful production of manufacturing and agriculture in the United States and abroad.

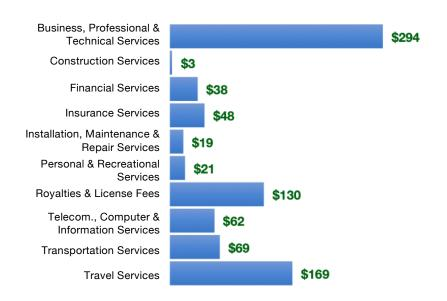
Type	2012	2019	2020	2021
Total Services	\$987M	\$1.1B	\$757M	\$853M
Digitally Tradable	\$405M	\$482M	\$514M	\$592M

Vermont Services Exports



Vermont Services Exports Support 5,660 Jobs, Including 3,770 from Digitally Tradable Services

VT Services Exports by Sector, 2021 (\$ millions)



^{*} Sources: National data from the U.S. Bureau of Economic Analysis, state export and jobs data from Trade Partnership Worldwide. "IPEF" includes the participants as of launch on May 23, 2022. Copyright 2023. The Coalition of Services Industries. All rights reserved.

VT Services Exports to Select Markets, 2021

To China: \$50 million in services exports

supporting 370 jobs

To Canada: \$108 million in services exports

supporting 550 jobs

To Mexico: \$52 million in services exports

supporting 440 jobs

VT Digital Services Exports to Select Markets, 2021

\$190 million in services exports To EU:

supporting 1,210 jobs

To UK: \$59 million in services exports

supporting 370 jobs

To Africa: \$8.0 million in services exports

supporting 80 jobs

To IPEF*: \$107 million in services exports

supporting 670 jobs

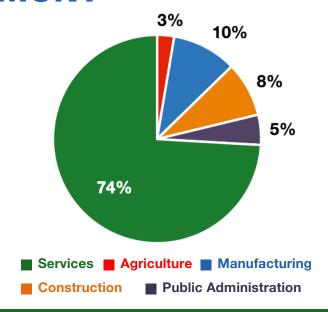
For more information on all 50 states, please visit servicescoalition.org/exports or email admin@uscsi.org

VERMONT

Services Fuel U.S. Jobs and Growth

Services fuel America's economic growth and jobs, generating more than 77 percent of employment in the United States and 68 percent of GDP. Services are a major component of the manufacturing and agricultural sectors, and they boost the competitiveness of those sectors.

In Vermont, services accounted for 74 percent of all jobs in 2021. The top services sector for employment was education, health care, and social assistance services, which alone employed 96,100 Vermont workers.



Vermont Services Industries Employ 246,800 Workers

Vermont Jobs by Sector and Services Subsector, 2021

Agriculture, Forestry, & Mining	8,900
Construction	28,400
Manufacturing	33,500
Public Administration	15,600
Total Services	246,800
Wholesale Trade	5,400
Retail Trade	38,000
Transportation, Warehousing, & Utilities	11,200
Information	6,700
Finance, Insurance, & Real Estate	16,400
Professional, Scientific, & Management	31,800
Education, Health Care, & Social Assistance	96,100
Arts, Entertainment, Accommodation, & Food	25,900
Other Services	15,200