

U.S. SERVICES EXPORTS

Florida's 19th District

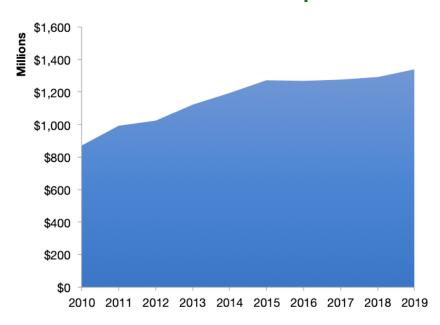
U.S. Services Supply the World

FL-19 has seen a rise in overall services exports since 2010, boosting state economic growth and jobs, and contributing to the overall U.S. services trade surplus of \$289 billion in 2019.

The U.S. services industries are the most competitive and innovative in the world. They provide new economic opportunities and contribute to the successful production of manufacturing and agriculture in the United States and abroad.

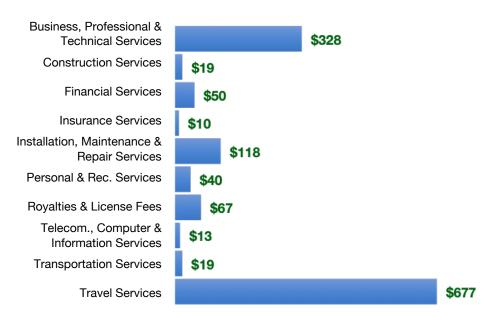
2010	2019
\$872 million	\$1.3 billion

FL-19 Services Exports



FL-19 Services Exports Support 11,000 Jobs

FL-19 Services Exports by Sector, 2019 (\$ millions)



FL-19 Services Exports to Select Countries, 2019

To China: \$88 million in services exports

supporting 770 jobs

To Canada: \$118 million in services exports

supporting 980 jobs

To Mexico: \$83 million in services exports

supporting **750 jobs**

To Korea: \$38 million in services exports

supporting 330 jobs

To Japan: \$69 million in services exports

supporting **550 jobs**

To EU: \$292 million in services exports

supporting 2,330 jobs

To UK: \$121 million in services exports

supporting 980 jobs

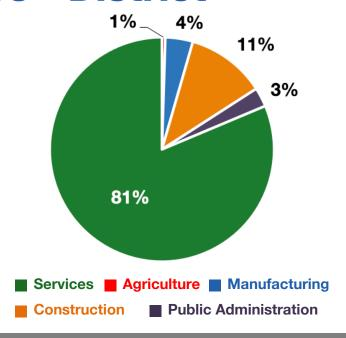
^{*} Sources: National data from the U.S. Bureau of Economic Analysis, state export and jobs data from The Trade Partnership.
Copyright 2021. The Coalition of Services Industries. All rights reserved.

Florida's 19th District

Services Fuel U.S. Jobs and Growth

Services fuel America's economic growth and jobs, generating more than 77 percent of employment in the United States and 68 percent of GDP. Services are a major component of the manufacturing and agricultural sectors, and they boost the competitiveness of those sectors.

In FL-19, services accounted for 81 percent of all jobs in 2019. The top services sector for employment was educational, health care, and social assistance services, which alone employed 72,500 FL-19 workers.



FL-19 Industries Employ 344,700 Workers

FL-19 Jobs by Sector and Services Subsector, 2019

Agriculture, Forestry, & Mining	1,700
Construction	39,400
Manufacturing	13,700
Public Administration	9,540
Total Services	280,300
Wholesale Trade	6,260
Retail Trade	49,000
Transportation, Warehousing, & Utilities	14,000
Information	5,260
Finance, Insurance, & Real Estate	25,600
Professional, Scientific, & Management	45,800
Education, Health Care, & Social Assistance	72,500
Arts, Entertainment, Accommodation, & Food	44,600
Other Services	17,300