

U.S. SERVICES EXPORTS

Florida's 16th District

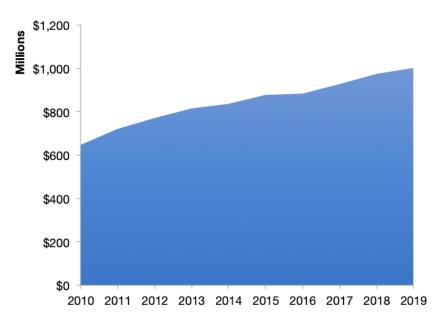
U.S. Services Supply the World

FL-16 has seen a rise in overall services exports since 2010, boosting state economic growth and jobs, and contributing to the overall U.S. services trade surplus of \$289 billion in 2019.

The U.S. services industries are the most competitive and innovative in the world. They provide new economic opportunities and contribute to the successful production of manufacturing and agriculture in the United States and abroad.

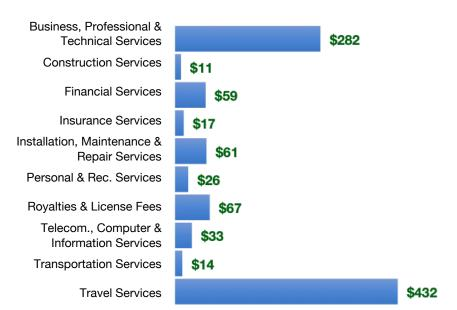
2010	2019
\$648 million	\$1.0 billion

FL-16 Services Exports



FL-16 Services Exports Support 7,790 Jobs

FL-16 Services Exports by Sector, 2019 (\$ millions)



* Sources: National data from the U.S. Bureau of Economic Analysis, state export and jobs data from The Trade Partnership. Copyright 2021. The Coalition of Services Industries. All rights reserved.

FL-16 Services Exports to Select Countries, 2019

To China: \$65 million in services exports

supporting **530 jobs**

To Canada: \$86 million in services exports

supporting 670 jobs

To Mexico: \$56 million in services exports

supporting 490 jobs

To Korea: \$27 million in services exports

supporting 220 jobs

To Japan: \$53 million in services exports

supporting 400 jobs

To EU: \$223 million in services exports

supporting **1,690 jobs**

To UK: \$93 million in services exports

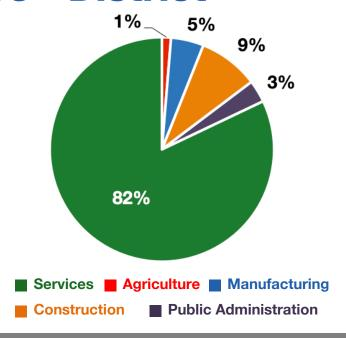
supporting 710 jobs

Florida's 16th District

Services Fuel U.S. Jobs and Growth

Services fuel America's economic growth and jobs, generating more than 77 percent of employment in the United States and 68 percent of GDP. Services are a major component of the manufacturing and agricultural sectors, and they boost the competitiveness of those sectors.

In FL-16, services accounted for 82 percent of all jobs in 2019. The top services sector for employment was educational, health care, and social assistance services, which alone employed 83,400 FL-16 workers.



FL-16 Industries Employ 389,200 Workers

FL-16 Jobs by Sector and Services Subsector, 2019

Agriculture, Forestry, & Mining	5,080
Construction	33,800
Manufacturing	18,400
Public Administration	12,500
Total Services	319,500
Wholesale Trade	8,890
Retail Trade	47,800
Transportation, Warehousing, & Utilities	18,600
Information	7,200
Finance, Insurance, & Real Estate	32,700
Professional, Scientific, & Management	58,900
Education, Health Care, & Social Assistance	83,400
Arts, Entertainment, Accommodation, & Food	39,100
Other Services	22,900