

U.S. SERVICES EXPORTS

Florida's 14th District

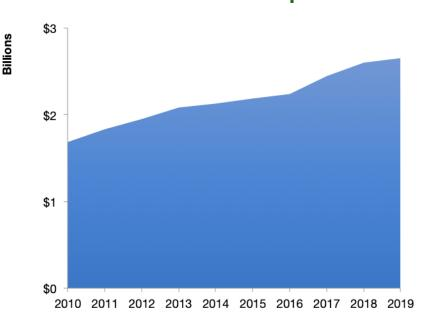
U.S. Services Supply the World

FL-14 has seen a rise in overall services exports since 2010, boosting state economic growth and jobs, and contributing to the overall U.S. services trade surplus of \$289 billion in 2019.

The U.S. services industries are the most competitive and innovative in the world. They provide new economic opportunities and contribute to the successful production of manufacturing and agriculture in the United States and abroad.


2010	2019
\$1.7 billion	\$2.7 billion

FL-14 Services Exports



FL-14 Services Exports Support 17,900 Jobs

FL-14 Services Exports by Sector, 2019 (\$ millions)



FL-14 Services Exports to Select Countries, 2019

To China: \$177 million in services exports

supporting 1,430 jobs

To Canada: \$215 million in services exports

supporting 1,400 jobs

To Mexico: \$97 million in services exports

supporting **710 jobs**

To Korea: \$68 million in services exports

supporting 490 jobs

To Japan: \$155 million in services exports

supporting 930 jobs

To EU: \$610 million in services exports

supporting **4,050 jobs**

To UK: \$271 million in services exports

supporting 1,740 jobs

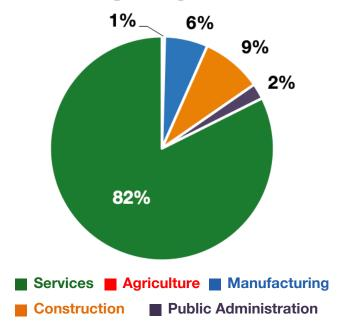
^{*} Sources: National data from the U.S. Bureau of Economic Analysis, state export and jobs data from The Trade Partnership.
Copyright 2021. The Coalition of Services Industries. All rights reserved.

Florida's 14th District

Services Fuel U.S. Jobs and Growth

Services fuel America's economic growth and jobs, generating more than 77 percent of employment in the United States and 68 percent of GDP. Services are a major component of the manufacturing and agricultural sectors, and they boost the competitiveness of those sectors.

In FL-14, services accounted for 82 percent of all jobs in 2019. The top services sector for employment was educational, health care, and social assistance services, which alone employed 95,900 FL-14 workers.



FL-14 Industries Employ 425,200 Workers

FL-14 Jobs by Sector and Services Subsector, 2019

Agriculture, Forestry, & Mining	1,740
Construction	37,100
Manufacturing	26,500
Public Administration	9,600
Total Services	350,300
Wholesale Trade	10,800
Retail Trade	45,100
Transportation, Warehousing, & Utilities	23,800
Information	4,390
Finance, Insurance, & Real Estate	43,400
Professional, Scientific, & Management	66,400
Education, Health Care, & Social Assistance	95,900
Arts, Entertainment, Accommodation, & Food	44,300
Other Services	16,200