Florida's 6th District

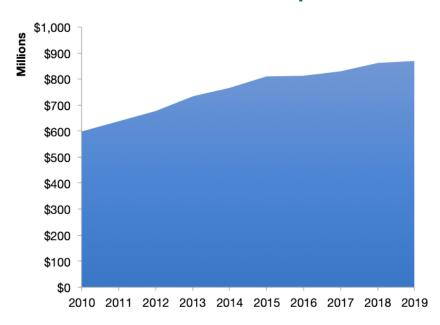
U.S. Services Supply the World

FL-6 has seen a rise in overall services exports since 2010, boosting state economic growth and jobs, and contributing to the overall U.S. services trade surplus of \$289 billion in 2019.

The U.S. services industries are the most competitive and innovative in the world. They provide new economic opportunities and contribute to the successful production of manufacturing and agriculture in the United States and abroad.

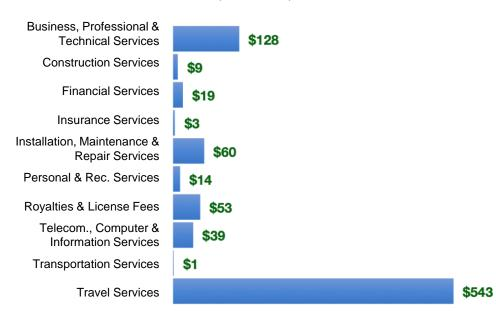
2010	2019
\$598 million	\$870 million

FL-6 Services Exports



FL-6 Services Exports Support **7,000** Jobs

FL-6 Services Exports by Sector, 2019 (\$ millions)



FL-6 Services Exports to Select Countries, 2019

To China: \$83 million in services exports

supporting 640 jobs

To Canada: \$81 million in services exports

supporting 660 jobs

To Mexico: \$56 million in services exports

supporting 510 jobs

To Korea: \$28 million in services exports

supporting 230 jobs

To Japan: \$43 million in services exports

supporting 350 jobs

To EU: \$163 million in services exports

supporting 1,290 jobs

To UK: \$69 million in services exports

supporting 560 jobs

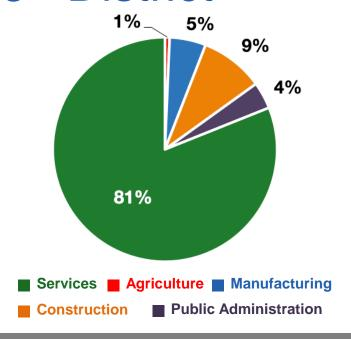
^{*} Sources: National data from the U.S. Bureau of Economic Analysis, state export and jobs data from The Trade Partnership.
Copyright 2021. The Coalition of Services Industries. All rights reserved.

Florida's 6th District

Services Fuel U.S. Jobs and Growth

Services fuel America's economic growth and jobs, generating more than 77 percent of employment in the United States and 68 percent of GDP. Services are a major component of the manufacturing and agricultural sectors, and they boost the competitiveness of those sectors.

In FL-6, services accounted for 81 percent of all jobs in 2019. The top services sector for employment was educational, health care, and social assistance services, which alone employed 74,100 FL-6 workers.



FL-6 Industries Employ **342,600** Workers

FL-6 Jobs by Sector and Services Subsector, 2019

Agriculture, Forestry, & Mining	2,330
Construction	31,300
Manufacturing	18,000
Public Administration	13,300
Total Services	277,700
Wholesale Trade	8,980
Retail Trade	46,700
Transportation, Warehousing, & Utilities	15,600
Information	4,360
Finance, Insurance, & Real Estate	26,000
Professional, Scientific, & Management	40,500
Education, Health Care, & Social Assistance	74,100
Arts, Entertainment, Accommodation, & Food	40,400
Other Services	21,000

^{*} Sources: U.S. Census Bureau, American Community Survey Copyright 2021. The Coalition of Services Industries. All rights reserved.