California's 31st District

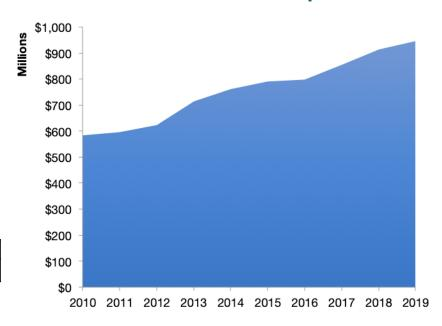
U.S. Services Supply the World

CA-31 has seen a rise in overall services exports since 2010, boosting state economic growth and jobs, and contributing to the overall U.S. services trade surplus of \$289 billion in 2019.

The U.S. services industries are the most competitive and innovative in the world. They provide new economic opportunities and contribute to the successful production of manufacturing and agriculture in the United States and abroad.

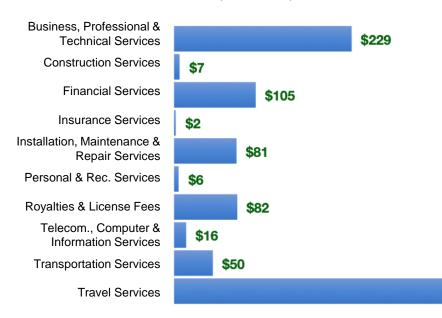
2010	2019
\$583 million	\$945 million

CA-31 Services Exports



CA-31 Services Exports Support 6,890 Jobs

CA-31 Services Exports by Sector, 2019 (\$ millions)



CA-31 Services Exports to Select Countries, 2019

To China: \$74 million in services exports

supporting 520 jobs

To Canada: \$68 million in services exports

supporting 530 jobs

To Mexico: \$48 million in services exports

supporting 400 jobs

To Korea: \$27 million in services exports

supporting 200 jobs

To Japan: \$44 million in services exports

supporting 320 jobs

To EU: \$206 million in services exports

supporting 1,500 jobs

\$367 To UK: \$82 million in services exports

supporting 610 jobs

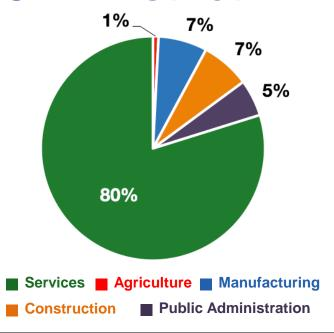
^{*} Sources: National data from the U.S. Bureau of Economic Analysis, state export and jobs data from The Trade Partnership.
Copyright 2021. The Coalition of Services Industries. All rights reserved.

California's 31st District

Services Fuel U.S. Jobs and Growth

Services fuel America's economic growth and jobs, generating more than 77 percent of employment in the United States and 68 percent of GDP. Services are a major component of the manufacturing and agricultural sectors, and they boost the competitiveness of those sectors.

In CA-31, services accounted for 80 percent of all jobs in 2019. The top services sector for employment was educational, health care, and social assistance services, which alone employed 83,800 CA-31 workers.



CA-31 Industries Employ **352,800** Workers

CA-31 Jobs by Sector and Services Subsector, 2019

Agriculture, Forestry, & Mining	2,860
Construction	24,800
Manufacturing	24,900
Public Administration	18,700
Total Services	281,600
Wholesale Trade	12,700
Retail Trade	45,200
Transportation, Warehousing, & Utilities	35,900
Information	3,280
Finance, Insurance, & Real Estate	14,600
Professional, Scientific, & Management	35,600
Education, Health Care, & Social Assistance	83,800
Arts, Entertainment, Accommodation, & Food	32,200
Other Services	18,300