California's 29th District

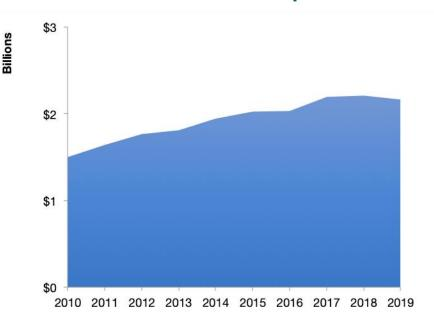
U.S. Services Supply the World

CA-29 has seen a rise in overall services exports since 2010, boosting state economic growth and jobs, and contributing to the overall U.S. services trade surplus of \$289 billion in 2019.

The U.S. services industries are the most competitive and innovative in the world. They provide new economic opportunities and contribute to the successful production of manufacturing and agriculture in the United States and abroad.

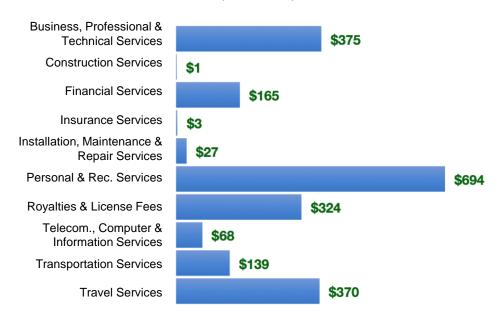
2010	2019
\$1.5 billion	\$2.2 billion

CA-29 Services Exports



CA-29 Services Exports Support 13,000 Jobs

CA-29 Services Exports by Sector, 2019 (\$ millions)



CA-29 Services Exports to Select Countries, 2019

To China: \$108 million in services exports

supporting 700 jobs

To Canada: \$196 million in services exports

supporting 1,200 jobs

To Mexico: \$91 million in services exports

supporting 640 jobs

To Korea: \$53 million in services exports

supporting 330 jobs

To Japan: \$113 million in services exports

supporting 660 jobs

To EU: \$496 million in services exports

supporting 2,900 jobs

To UK: \$320 million in services exports

supporting 1,860 jobs

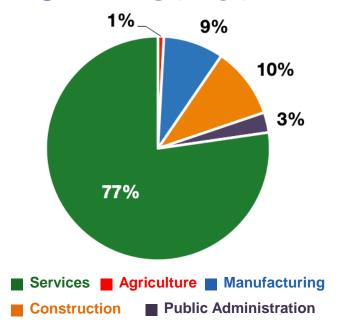
^{*} Sources: National data from the U.S. Bureau of Economic Analysis, state export and jobs data from The Trade Partnership.
Copyright 2021. The Coalition of Services Industries. All rights reserved.

California's 29th District

Services Fuel U.S. Jobs and Growth

Services fuel America's economic growth and jobs, generating more than 77 percent of employment in the United States and 68 percent of GDP. Services are a major component of the manufacturing and agricultural sectors, and they boost the competitiveness of those sectors.

In CA-29, services accounted for 77 percent of all jobs in 2019. The top services sector for employment was educational, health care, and social assistance services, which alone employed 69,400 CA-29 workers.



CA-29 Industries Employ **366,700** Workers

CA-29 Jobs by Sector and Services Subsector, 2019

Agriculture, Forestry, & Mining	3,170
Construction	37,600
Manufacturing	31,900
Public Administration	10,600
Total Services	283,500
Wholesale Trade	6,740
Retail Trade	40,100
Transportation, Warehousing, & Utilities	21,200
Information	15,900
Finance, Insurance, & Real Estate	17,300
Professional, Scientific, & Management	43,700
Education, Health Care, & Social Assistance	69,400
Arts, Entertainment, Accommodation, & Food	43,300
Other Services	25,800