California's 16th District

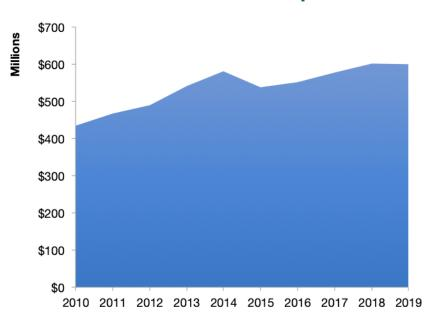
U.S. Services Supply the World

CA-16 has seen a rise in overall services exports since 2010, boosting state economic growth and jobs, and contributing to the overall U.S. services trade surplus of \$289 billion in 2019.

The U.S. services industries are the most competitive and innovative in the world. They provide new economic opportunities and contribute to the successful production of manufacturing and agriculture in the United States and abroad.


2010	2019
\$434 million	\$600 million

CA-16 Services Exports



CA-16 Services Exports Support 4,290 Jobs

CA-16 Services Exports by Sector, 2019 (\$ millions)



CA-16 Services Exports to Select Countries, 2019

To China: \$45 million in services exports

supporting 350 jobs

To Canada: \$53 million in services exports

supporting 380 jobs

To Mexico: \$36 million in services exports

supporting 290 jobs

To Korea: \$18 million in services exports

supporting 140 jobs

To Japan: \$35 million in services exports

supporting 230 jobs

To EU: \$117 million in services exports

supporting 810 jobs

To UK: \$53 million in services exports

supporting 370 jobs

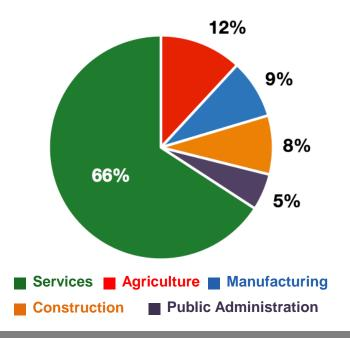
^{*} Sources: National data from the U.S. Bureau of Economic Analysis, state export and jobs data from The Trade Partnership.
Copyright 2021. The Coalition of Services Industries. All rights reserved.

California's 16th District

Services Fuel U.S. Jobs and Growth

Services fuel America's economic growth and jobs, generating more than 77 percent of employment in the United States and 68 percent of GDP. Services are a major component of the manufacturing and agricultural sectors, and they boost the competitiveness of those sectors.

In CA-16, services accounted for 66 percent of all jobs in 2019. The top services sector for employment was educational, health care, and social assistance services, which alone employed 61,800 CA-16 workers.



CA-16 Industries Employ **292,800** Workers

CA-16 Jobs by Sector and Services Subsector, 2019

Agriculture, Forestry, & Mining	34,800
Construction	24,900
Manufacturing	24,900
Public Administration	15,500
Total Services	192,700
Wholesale Trade	7,240
Retail Trade	28,900
Transportation, Warehousing, & Utilities	20,100
Information	2,190
Finance, Insurance, & Real Estate	8, 4 50
Professional, Scientific, & Management	24,900
Education, Health Care, & Social Assistance	61,800
Arts, Entertainment, Accommodation, & Food	26,700
Other Services	12,500