# Arizona's 3rd District

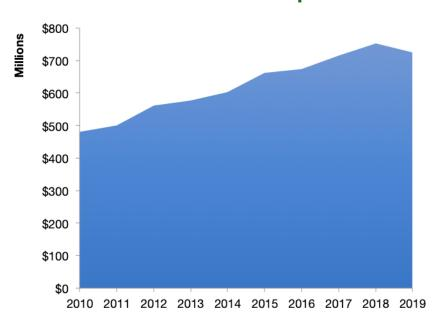
#### U.S. Services Supply the World

AZ-3 has seen a rise in overall services exports since 2010, boosting state economic growth and jobs, and contributing to the overall U.S. services trade surplus of \$289 billion in 2019.

The U.S. services industries are the most competitive and innovative in the world. They provide new economic opportunities and contribute to the successful production of manufacturing and agriculture in the United States and abroad.

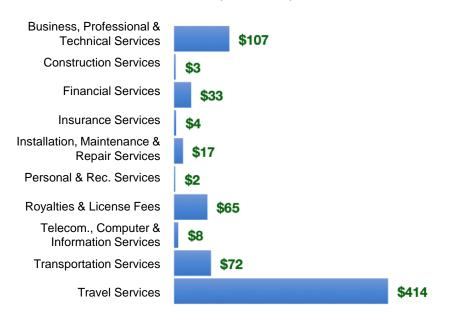
2010	2019
\$480 million	\$726 million

#### **AZ-3 Services Exports**



### AZ-3 Services Exports Support 6,100 Jobs

## AZ-3 Services Exports by Sector, 2019 (\$ millions)



## AZ-3 Services Exports to Select Countries, 2019

To China: \$103 million in services exports

supporting 1,140 jobs

To Canada: \$49 million in services exports

supporting 400 jobs

To Mexico: \$37 million in services exports

supporting 310 jobs

To Korea: \$25 million in services exports

supporting 240 jobs

To Japan: \$34 million in services exports

supporting 240 jobs

To EU: \$130 million in services exports

supporting 870 jobs

To UK: \$43 million in services exports

supporting 320 jobs

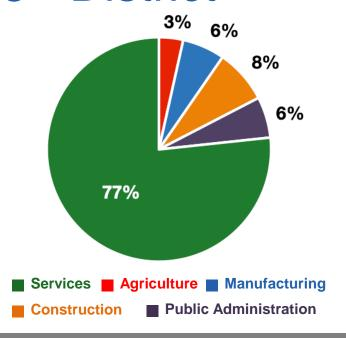
<sup>\*</sup> Sources: National data from the U.S. Bureau of Economic Analysis, state export and jobs data from The Trade Partnership.
Copyright 2021. The Coalition of Services Industries. All rights reserved.

## Arizona's 3rd District

#### Services Fuel U.S. Jobs and Growth

Services fuel America's economic growth and jobs, generating more than 77 percent of employment in the United States and 68 percent of GDP. Services are a major component of the manufacturing and agricultural sectors, and they boost the competitiveness of those sectors.

In AZ-3, services accounted for 77 percent of all jobs in 2019. The top services sector for employment was educational, health care, and social assistance services, which alone employed 71,000 AZ-3 workers.



### AZ-3 Industries Employ 346,100 Workers

#### AZ-3 Jobs by Sector and Services Subsector, 2019

Agriculture, Forestry, & Mining	12,100
Construction	26,900
Manufacturing	21,200
Public Administration	20,400
Total Services	265,500
Wholesale Trade	9,720
Retail Trade	44,200
Transportation, Warehousing, & Utilities	26,800
Information	5,600
Finance, Insurance, & Real Estate	19,700
Professional, Scientific, & Management	35,300
Education, Health Care, & Social Assistance	71,000
Arts, Entertainment, Accommodation, & Food	37,400
Other Services	15,800