

SERVICES U.S. SERVICES EXPORTS INDUSTRIES

South Carolina's 2ND DISTRICT

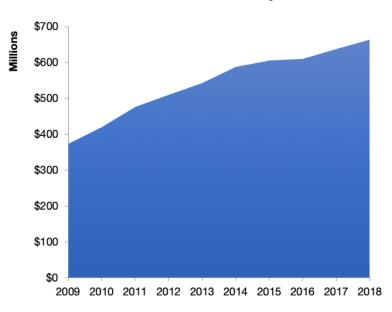
U.S. Services Supply the World

SC-2 has seen a rise in overall services exports since 2009, boosting state economic growth and jobs, and contributing to the overall U.S. services trade surplus of \$260 billion in 2018.

The U.S. services industries are the most competitive and innovative in the world. They provide new economic opportunities and contribute to the successful production of manufacturing and agriculture in the United States and abroad.

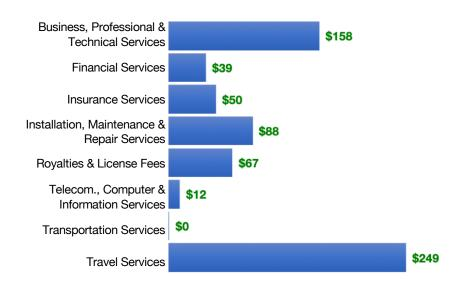
2009	2018
\$372 million	\$663 million

SC-2 Services Exports



SC-2 Services Exports Support 5,210 Jobs

SC-2 Services Exports by Sector, 2018 (\$ millions)



SC-2 Services Exports to Select Countries, 2018

To China: \$46 million in services exports

supporting 370 jobs

To Canada: \$57 million in services exports

supporting 460 jobs

To Mexico: \$36 million in services exports

supporting 320 jobs

\$19 million in services exports To Korea:

supporting 160 jobs

To Japan: \$39 million in services exports

supporting 290 jobs

To EU: \$123 million in services exports

supporting 940 jobs

To UK: **\$60 million** in services exports

supporting 460 jobs

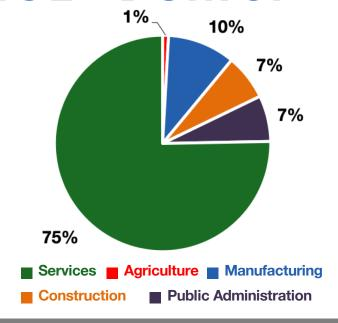
^{*} Sources: National data from the U.S. Bureau of Economic Analysis, state export and jobs data from The Trade Partnership. Copyright 2020. The Coalition of Services Industries. All rights reserved.

South Carolina's 2ND DISTRICT

Services Fuel U.S. Jobs and Growth

Services fuel America's economic growth and jobs, generating more than 77 percent of employment in the United States and 68 percent of GDP. Services are a major component of the manufacturing and agricultural sectors, and they boost the competitiveness of those sectors.

In SC-2, services accounted for 75 percent of all jobs in 2018. The top services sector for employment was educational services, and health care and social assistance, which alone employed 75,300 SC-2 workers.



SC-2 Services Industries Employ 250,700 Workers

SC-2 Jobs by Sector and Services Subsector, 2018

Agriculture, Forestry, & Mining	2,970
Construction	22,700
Manufacturing	33,700
Public Administration	22,900
Total Services	250,700
Wholesale Trade	8,460
Retail Trade	39,200
Transportation, Warehousing, & Utilities	17,900
Information	5,840
Finance, Insurance, & Real Estate	24,200
Professional, Scientific, & Management	33,300
Education, Health Care, & Social Assistance	75,300
Arts, Entertainment, Accommodation, & Food	28,800
Other Services	17,800