

SERVICES U.S. SERVICES EXPORTS INDUSTRIES

Pennsylvania's 6TH DISTRICT

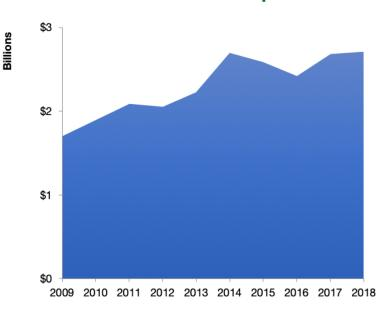
U.S. Services Supply the World

PA-6 has seen a rise in overall services exports since 2009, boosting state economic growth and jobs, and contributing to the overall U.S. services trade surplus of \$260 billion in 2018.

The U.S. services industries are the most competitive and innovative in the world. They provide new economic opportunities and contribute to the successful production of manufacturing and agriculture in the United States and abroad.

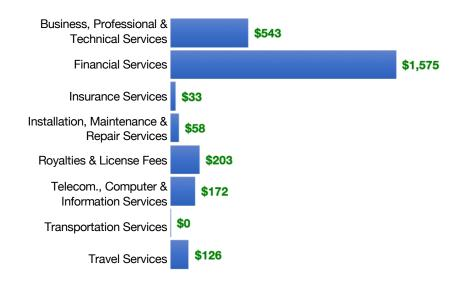
2009	2018
\$1.7 billion	\$2.7 billion

PA-6 Services Exports



PA-6 Services Exports Support 14,900 Jobs

PA-6 Services Exports by Sector, 2018 (\$ millions)



^{*} Sources: National data from the U.S. Bureau of Economic Analysis, state export and jobs data from The Trade Partnership. Copyright 2020. The Coalition of Services Industries. All rights reserved.

PA-6 Services Exports to Select Countries, 2018

To China: \$114 million in services exports

supporting 650 jobs

To Canada: \$189 million in services exports

supporting 1,090 jobs

To Mexico: \$60 million in services exports

supporting 380 jobs

\$41 million in services exports To Korea:

supporting 240 jobs

To Japan: \$112 million in services exports

supporting 620 jobs

To EU: \$573 million in services exports

supporting 3,090 jobs

To UK: **\$324 million** in services exports

supporting 1,780 jobs

For more information on all fifty states, please visit servicescoalition.org/exports or contact admin@uscsi.org

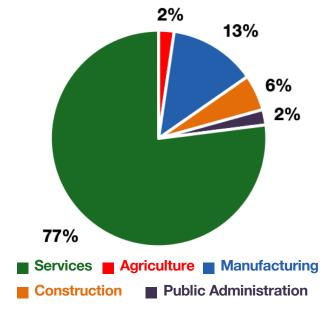
SERVICES JOBS ACROSS AMERICA INDUSTRIES

Pennsylvania's 6TH DISTRICT

Services Fuel U.S. Jobs and Growth

Services fuel America's economic growth and jobs, generating more than 77 percent of employment in the United States and 68 percent of GDP. Services are a major component of the manufacturing and agricultural sectors, and they boost the competitiveness of those sectors.

In PA-6, services accounted for 77 percent of all jobs in 2018. The top services sector for employment was educational services, and health care and social assistance, which alone employed 83,800 PA-6 workers.



PA-6 Services Industries Employ 282,300 Workers

PA-6 Jobs by Sector and Services Subsector, 2018

Agriculture, Forestry, & Mining	8,500
Construction	19,700
Manufacturing	47,700
Public Administration	8,410
Total Services	282,300
Wholesale Trade	10,800
Retail Trade	38,200
Transportation, Warehousing, & Utilities	14,600
Information	7,060
Finance, Insurance, & Real Estate	33,300
Professional, Scientific, & Management	50,900
Education, Health Care, & Social Assistance	83,800
Arts, Entertainment, Accommodation, & Food	28,500
Other Services	15,100