

SERVICES U.S. SERVICES EXPORTS INDUSTRIES

Oregon's 5TH DISTRICT

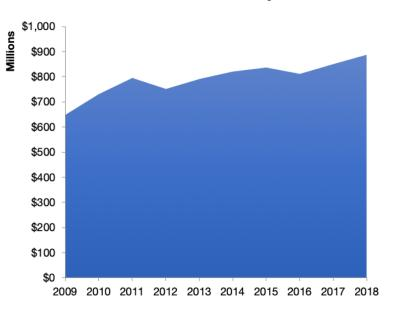
U.S. Services Supply the World

OR-5 has seen a rise in overall services exports since 2009, boosting state economic growth and jobs, and contributing to the overall U.S. services trade surplus of \$260 billion in 2018.

The U.S. services industries are the most competitive and innovative in the world. They provide new economic opportunities and contribute to the successful production of manufacturing and agriculture in the United States and abroad.

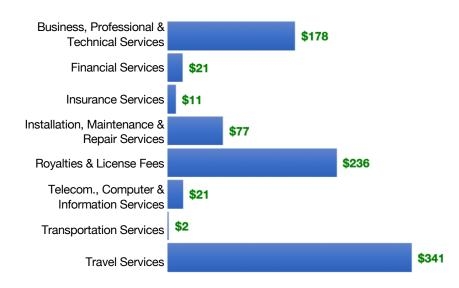
2009	2018
\$647 million	\$888 million

OR-5 Services Exports



OR-5 Services Exports Support 6,170 Jobs

OR-5 Services Exports by Sector, 2018 (\$ millions)



OR-5 Services Exports to Select Countries, 2018

To China: \$70 million in services exports

supporting 500 jobs

To Canada: \$69 million in services exports

supporting 520 jobs

To Mexico: \$45 million in services exports

supporting 380 jobs

\$30 million in services exports To Korea:

supporting 220 jobs

To Japan: \$46 million in services exports

supporting 320 jobs

To EU: \$205 million in services exports

supporting 1,280 jobs

To UK: **\$60 million** in services exports

supporting 450 jobs

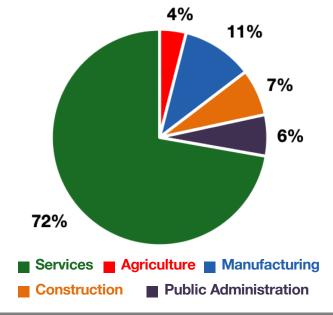
^{*} Sources: National data from the U.S. Bureau of Economic Analysis, state export and jobs data from The Trade Partnership. Copyright 2020. The Coalition of Services Industries. All rights reserved.

Oregon's 5TH DISTRICT

Services Fuel U.S. Jobs and Growth

Services fuel America's economic growth and jobs, generating more than 77 percent of employment in the United States and 68 percent of GDP. Services are a major component of the manufacturing and agricultural sectors, and they boost the competitiveness of those sectors.

In OR-5, services accounted for 72 percent of all jobs in 2018. The top services sector for employment was educational services, and health care and social assistance, which alone employed 84,000 OR-5 workers.



OR-5 Services Industries Employ 273,900 Workers

OR-5 Jobs by Sector and Services Subsector, 2018

Agriculture, Forestry, & Mining	15,100
Construction	26,500
Manufacturing	40,400
Public Administration	23,400
Total Services	273,900
Wholesale Trade	11,700
Retail Trade	44,700
Transportation, Warehousing, & Utilities	16,000
Information	5,440
Finance, Insurance, & Real Estate	21,900
Professional, Scientific, & Management	38,900
Education, Health Care, & Social Assistance	84,000
Arts, Entertainment, Accommodation, & Food	33,400
Other Services	17,900