

SERVICES U.S. SERVICES EXPORTS INDUSTRIES

New Mexico's 3RD DISTRICT

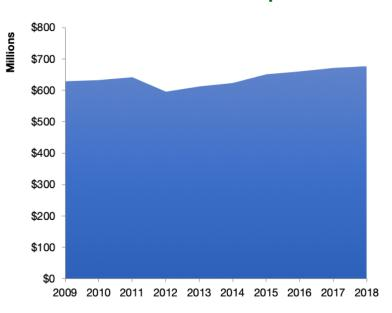
U.S. Services Supply the World

NM-3 has seen a rise in overall services exports since 2009, boosting state economic growth and jobs, and contributing to the overall U.S. services trade surplus of \$260 billion in 2018.

The U.S. services industries are the most competitive and innovative in the world. They provide new economic opportunities and contribute to the successful production of manufacturing and agriculture in the United States and abroad.

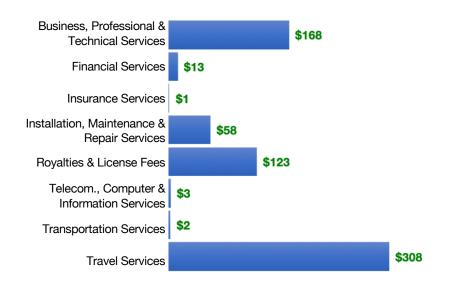
| 2009 | 2018 |
|---------------|---------------|
| \$629 million | \$677 million |

NM-3 Services Exports



NM-3 Services Exports Support 4,950 Jobs

NM-3 Services Exports by Sector, 2018 (\$ millions)



* Sources: National data from the U.S. Bureau of Economic Analysis, state export and jobs data from The Trade Partnership. Copyright 2020. The Coalition of Services Industries. All rights reserved.

NM-3 Services Exports to Select Countries, 2018

To China: \$48 million in services exports

supporting 390 jobs

To Canada: \$53 million in services exports

supporting 420 jobs

To Mexico: \$40 million in services exports

supporting 350 jobs

\$20 million in services exports To Korea:

supporting 160 jobs

To Japan: \$36 million in services exports

supporting 260 jobs

To EU: \$146 million in services exports

supporting 960 jobs

To UK: **\$60 million** in services exports

supporting 420 jobs

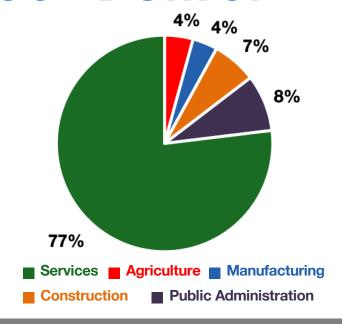
For more information on all fifty states, please visit servicescoalition.org/exports or contact admin@uscsi.org

New Mexico's 3RD DISTRICT

Services Fuel U.S. Jobs and Growth

Services fuel America's economic growth and jobs, generating more than 77 percent of employment in the United States and 68 percent of GDP. Services are a major component of the manufacturing and agricultural sectors, and they boost the competitiveness of those sectors.

In NM-3, services accounted for 77 percent of all jobs in 2018. The top services sector for employment was educational services, and health care and social assistance, which alone employed 70,300 NM-3 workers.



NM-3 Services Industries Employ 221,900 Workers

NM-3 Jobs by Sector and Services Subsector, 2018

| Agriculture, Forestry, & Mining | 12,300 |
|---|---------|
| Construction | 19,100 |
| Manufacturing | 10,800 |
| Public Administration | 24,400 |
| Total Services | 221,900 |
| Wholesale Trade | 4,570 |
| Retail Trade | 35,300 |
| Transportation, Warehousing, & Utilities | 12,100 |
| Information | 3,880 |
| Finance, Insurance, & Real Estate | 13,600 |
| Professional, Scientific, & Management | 33,600 |
| Education, Health Care, & Social Assistance | 70,300 |
| Arts, Entertainment, Accommodation, & Food | 33,900 |
| Other Services | 14,600 |