

SERVICES U.S. SERVICES EXPORTS INDUSTRIES

Mississippi's 3RD DISTRICT

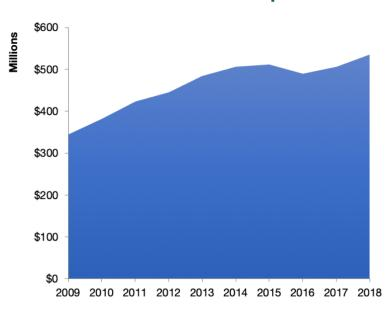
U.S. Services Supply the World

MS-3 has seen a rise in overall services exports since 2009, boosting state economic growth and jobs, and contributing to the overall U.S. services trade surplus of \$260 billion in 2018.

The U.S. services industries are the most competitive and innovative in the world. They provide new economic opportunities and contribute to the successful production of manufacturing and agriculture in the United States and abroad.

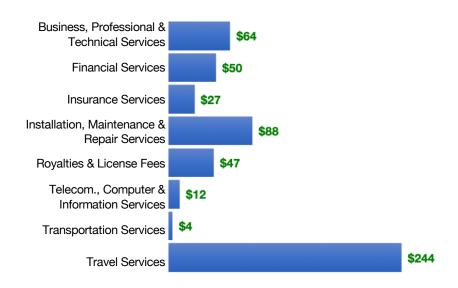
| 2009 | 2018 |
|---------------|---------------|
| \$345 million | \$536 million |

MS-3 Services Exports



MS-3 Services Exports Support 4,240 Jobs

MS-3 Services Exports by Sector, 2018 (\$ millions)



^{*} Sources: National data from the U.S. Bureau of Economic Analysis, state export and jobs data from The Trade Partnership. Copyright 2020. The Coalition of Services Industries. All rights reserved.

MS-3 Services Exports to Select Countries, 2018

To China: \$45 million in services exports

supporting 390 jobs

To Canada: \$44 million in services exports

supporting 360 jobs

To Mexico: \$31 million in services exports

supporting 270 jobs

To Korea: \$17 million in services exports

supporting 150 jobs

To Japan: \$33 million in services exports

supporting 250 jobs

To EU: **\$90** million in services exports

supporting 680 jobs

\$46 million in services exports To UK:

supporting 350 jobs

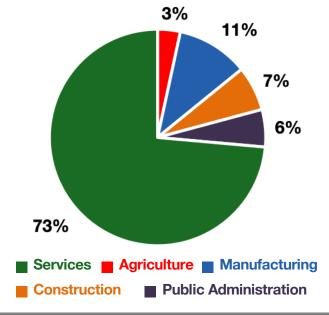
For more information on all fifty states, please visit servicescoalition.org/exports or contact admin@uscsi.org

Mississippi's 3RD DISTRICT

Services Fuel U.S. Jobs and Growth

Services fuel America's economic growth and jobs, generating more than 77 percent of employment in the United States and 68 percent of GDP. Services are a major component of the manufacturing and agricultural sectors, and they boost the competitiveness of those sectors.

In MS-3, services accounted for 73 percent of all jobs in 2018. The top services sector for employment was educational services, and health care and social assistance, which alone employed 86,600 MS-3 workers.



MS-3 Services Industries Employ 234,300 Workers

MS-3 Jobs by Sector and Services Subsector, 2018

| Agriculture, Forestry, & Mining | 10,800 |
|---|---------|
| Construction | 21,300 |
| Manufacturing | 34,300 |
| Public Administration | 17,800 |
| Total Services | 234,300 |
| Wholesale Trade | 7,820 |
| Retail Trade | 35,100 |
| Transportation, Warehousing, & Utilities | 16,500 |
| Information | 4,490 |
| Finance, Insurance, & Real Estate | 17,500 |
| Professional, Scientific, & Management | 24,400 |
| Education, Health Care, & Social Assistance | 86,600 |
| Arts, Entertainment, Accommodation, & Food | 25,600 |
| Other Services | 16,400 |