

# SERVICES U.S. SERVICES EXPORTS INDUSTRIES

# Mississippi's 2<sup>ND</sup> DISTRICT

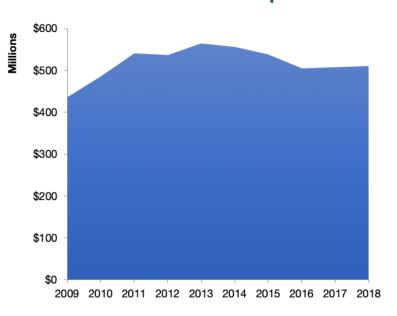
#### U.S. Services Supply the World

MS-2 has seen a rise in overall services exports since 2009, boosting state economic growth and jobs, and contributing to the overall U.S. services trade surplus of \$260 billion in 2018.

The U.S. services industries are the most competitive and innovative in the world. They provide new economic opportunities and contribute to the successful production of manufacturing and agriculture in the United States and abroad.

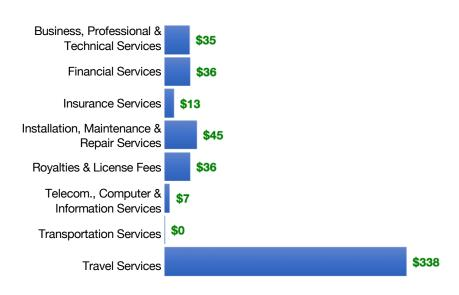
2009	2018
\$435 million	\$510 million

#### **MS-2 Services Exports**



### MS-2 Services Exports Support 4,340 Jobs

#### MS-2 Services Exports by Sector, 2018 (\$ millions)



#### **MS-2 Services Exports to Select** Countries, 2018

To China: \$48 million in services exports

supporting 430 jobs

To Canada: \$45 million in services exports

supporting 390 jobs

To Mexico: \$37 million in services exports

supporting 340 jobs

To Korea: \$18 million in services exports

supporting 160 jobs

To Japan: \$28 million in services exports

supporting 240 jobs

To EU: **\$84 million** in services exports

supporting 690 jobs

\$41 million in services exports To UK:

supporting 330 jobs

<sup>\*</sup> Sources: National data from the U.S. Bureau of Economic Analysis, state export and jobs data from The Trade Partnership. Copyright 2020. The Coalition of Services Industries. All rights reserved.

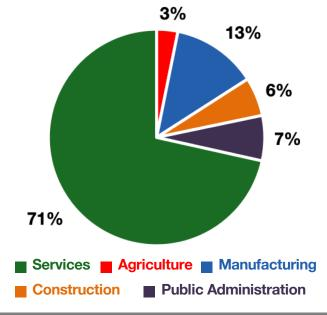
## SERVICES JOBS ACROSS AMERICA INDUSTRIES

# Mississippi's 2<sup>ND</sup> DISTRICT

#### Services Fuel U.S. Jobs and Growth

Services fuel America's economic growth and jobs, generating more than 77 percent of employment in the United States and 68 percent of GDP. Services are a major component of the manufacturing and agricultural sectors, and they boost the competitiveness of those sectors.

In MS-2, services accounted for 71 percent of all jobs in 2018. The top services sector for employment was educational services, and health care and social assistance, which alone employed 69,100 MS-2 workers.



### MS-2 Services Industries Employ 189,600 Workers

## MS-2 Jobs by Sector and Services Subsector, 2018

Agriculture, Forestry, & Mining	8,420
Construction	15,400
Manufacturing	33,800
Public Administration	17,900
Total Services	189,600
Wholesale Trade	6,600
Retail Trade	30,200
Transportation, Warehousing, & Utilities	15,200
Information	3,430
Finance, Insurance, & Real Estate	9,930
Professional, Scientific, & Management	17,000
Education, Health Care, & Social Assistance	69,100
Arts, Entertainment, Accommodation, & Food	25,600
Other Services	12,600