

# SERVICES U.S. SERVICES EXPORTS INDUSTRIES

# Minnesota's 5<sup>TH</sup> DISTRICT

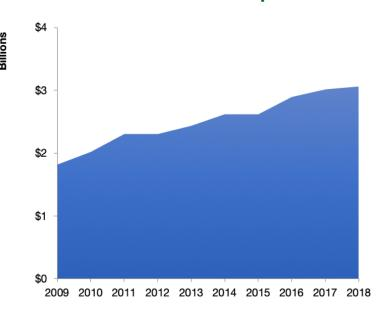
#### U.S. Services Supply the World

MN-5 has seen a rise in overall services exports since 2009, boosting state economic growth and jobs, and contributing to the overall U.S. services trade surplus of \$260 billion in 2018.

The U.S. services industries are the most competitive and innovative in the world. They provide new economic opportunities and contribute to the successful production of manufacturing and agriculture in the United States and abroad.

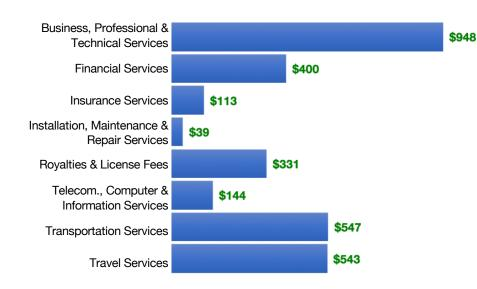
2009	2018
\$1.8 billion	\$3.1 billion

### **MN-5 Services Exports**



## MN-5 Services Exports Support 20,700 Jobs

### MN-5 Services Exports by Sector, 2018 (\$ millions)



#### \* Sources: National data from the U.S. Bureau of Economic Analysis, state export and jobs data from The Trade Partnership. Copyright 2020. The Coalition of Services Industries. All rights reserved.

### **MN-5 Services Exports to Select** Countries, 2018

To China: \$208 million in services exports

supporting 1,800 jobs

To Canada: \$281 million in services exports

supporting 1,820 jobs

To Mexico: \$117 million in services exports

supporting 800 jobs

**\$59 million** in services exports To Korea:

supporting 460 jobs

To Japan: \$192 million in services exports

supporting 1,150 jobs

To EU: **\$670 million** in services exports

supporting 4,290 jobs

To UK: **\$281 million** in services exports

supporting 1,830 jobs

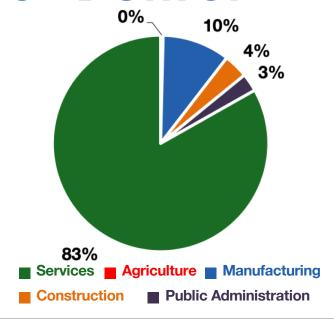
For more information on all fifty states, please visit servicescoalition.org/exports or contact admin@uscsi.org

# Minnesota's 5<sup>TH</sup> DISTRICT

#### Services Fuel U.S. Jobs and Growth

Services fuel America's economic growth and jobs, generating more than 77 percent of employment in the United States and 68 percent of GDP. Services are a major component of the manufacturing and agricultural sectors, and they boost the competitiveness of those sectors.

In MN-5, services accounted for 83 percent of all jobs in 2018. The top services sector for employment was educational services, and health care and social assistance, which alone employed 102,800 MN-5 workers.



## MN-5 Services Industries Employ 332,000 Workers

## MN-5 Jobs by Sector and Services Subsector, 2018

Agriculture, Forestry, & Mining	1,540
Construction	14,500
Manufacturing	40,300
Public Administration	10,800
Total Services	332,000
Wholesale Trade	9,550
Retail Trade	41,700
Transportation, Warehousing, & Utilities	15,800
Information	8,780
Finance, Insurance, & Real Estate	32,900
Professional, Scientific, & Management	59,100
Education, Health Care, & Social Assistance	102,800
Arts, Entertainment, Accommodation, & Food	43,700
Other Services	17,700