#### COALITION OF SERVICES U.S. SERVICES EXPORTS BOOSTING THE ECONOMY

# Kansas' 1<sup>st</sup> DISTRICT

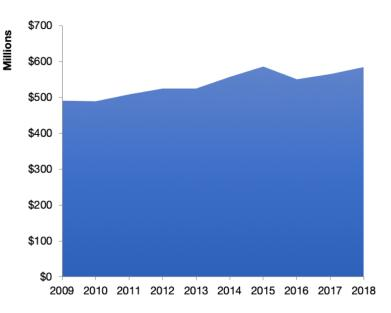
### U.S. Services Supply the World

KS-1 has seen a rise in overall services exports since 2009, boosting state economic growth and jobs, and contributing to the overall U.S. services trade surplus of \$260 billion in 2018.

The U.S. services industries are the most competitive and innovative in the world. They provide new economic opportunities and contribute to the successful production of manufacturing and agriculture in the United States and abroad.

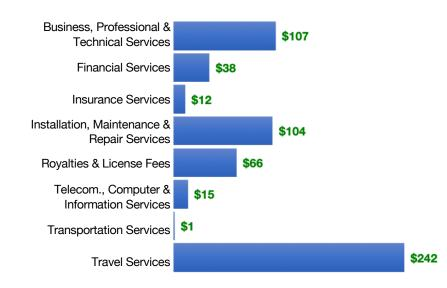
2009	2018
\$490 million	\$583 million

## **KS-1** Services Exports



## KS-1 Services Exports Support 4,370 Jobs

### KS-1 Services Exports by Sector, 2018 (\$ millions)



\* Sources: National data from the U.S. Bureau of Economic Analysis, state export and jobs data from The Trade Partnership. Copyright 2020. The Coalition of Services Industries. All rights reserved.

## KS-1 Services Exports to Select Countries, 2018

To China:	<b>\$61 million</b> in services exports supporting <b>520 jobs</b>
To Canada:	<b>\$40 million</b> in services exports supporting <b>310 jobs</b>
To Mexico:	<b>\$27 million</b> in services exports supporting <b>220 jobs</b>
To Korea:	<b>\$19 million</b> in services exports supporting <b>150 jobs</b>
To Japan:	<b>\$29 million</b> in services exports supporting <b>210 jobs</b>
To EU:	<b>\$110 million</b> in services exports supporting <b>750 jobs</b>
To UK:	<b>\$41 million</b> in services exports supporting <b>300 jobs</b>

For more information on all fifty states, please visit **servicescoalition.org/exports** or contact admin@uscsi.org



# SERVICES JOBS ACROSS AMERICA

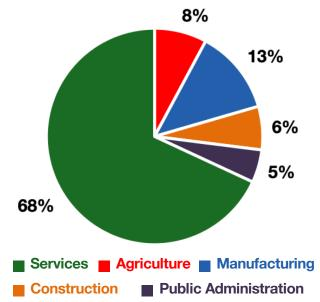


# Kansas' 1<sup>st</sup> DISTRICT

### Services Fuel U.S. Jobs and Growth

Services fuel America's economic growth and jobs, generating more than 77 percent of employment in the United States and 68 percent of GDP. Services are a major component of the manufacturing and agricultural sectors, and they boost the competitiveness of those sectors.

In KS-1, services accounted for 68 percent of all jobs in 2018. The top services sector for employment was educational services, and health care and social assistance, which alone employed 88,600 KS-1 workers.



## KS-1 Services Industries Employ 232,500 Workers

# KS-1 Jobs by Sector and Services Subsector, 2018

Agriculture, Forestry, & Mining	26,800
Construction	22,100
Manufacturing	43,300
Public Administration	16,800
Total Services	232,500
Wholesale Trade	9,860
Retail Trade	35,200
Transportation, Warehousing, & Utilities	16,600
Information	5,280
Finance, Insurance, & Real Estate	15,000
Professional, Scientific, & Management	19,500
Education, Health Care, & Social Assistance	88,600
Arts, Entertainment, Accommodation, & Food	26,500
Other Services	16,100