

SERVICES U.S. SERVICES EXPORTS INDUSTRIES

Indiana's 4TH DISTRICT

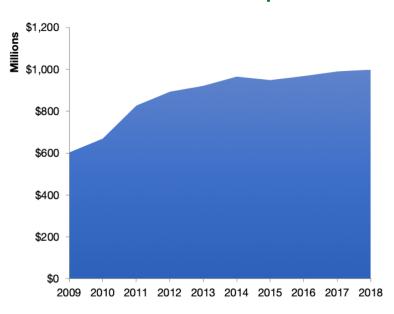
U.S. Services Supply the World

IN-4 has seen a rise in overall services exports since 2009, boosting state economic growth and jobs, and contributing to the overall U.S. services trade surplus of \$260 billion in 2018.

The U.S. services industries are the most competitive and innovative in the world. They provide new economic opportunities and contribute to the successful production of manufacturing and agriculture in the United States and abroad.

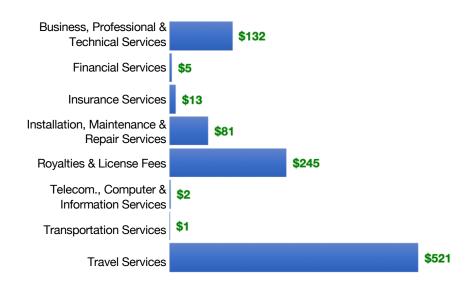
2009	2018
\$604 million	\$999 million

IN-4 Services Exports



IN-4 Services Exports Support 8,530 Jobs

IN-4 Services Exports by Sector, 2018 (\$ millions)



IN-4 Services Exports to Select Countries, 2018

To China: \$167 million in services exports

supporting 1,800 jobs

To Canada: \$48 million in services exports

supporting 400 jobs

To Mexico: \$32 million in services exports

supporting 280 jobs

\$41 million in services exports To Korea:

supporting 370 jobs

To Japan: \$39 million in services exports

supporting 280 jobs

To EU: \$181 million in services exports

supporting 1,150 jobs

To UK: **\$42 million** in services exports

supporting 320 jobs

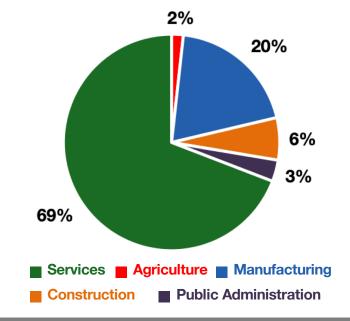
^{*} Sources: National data from the U.S. Bureau of Economic Analysis, state export and jobs data from The Trade Partnership. Copyright 2020. The Coalition of Services Industries. All rights reserved.

Indiana's 4TH DISTRICT

Services Fuel U.S. Jobs and Growth

Services fuel America's economic growth and jobs, generating more than 77 percent of employment in the United States and 68 percent of GDP. Services are a major component of the manufacturing and agricultural sectors, and they boost the competitiveness of those sectors.

In IN-4, services accounted for 69 percent of all jobs in 2018. The top services sector for employment was educational services, and health care and social assistance, which alone employed 88,700 IN-4 workers.



IN-4 Services Industries Employ 252,300 Workers

IN-4 Jobs by Sector and Services Subsector, 2018

Agriculture, Forestry, & Mining	6,400
Construction	23,100
Manufacturing	71,300
Public Administration	11,700
Total Services	252,300
Wholesale Trade	8,550
Retail Trade	40,400
Transportation, Warehousing, & Utilities	20,400
Information	5,410
Finance, Insurance, & Real Estate	15,400
Professional, Scientific, & Management	27,700
Education, Health Care, & Social Assistance	88,700
Arts, Entertainment, Accommodation, & Food	29,300
Other Services	16,300