

SERVICES U.S. SERVICES EXPORTS INDUSTRIES

Hawaii's 2ND DISTRICT

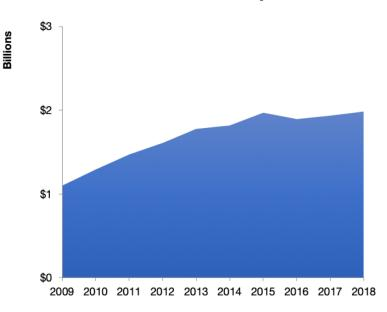
U.S. Services Supply the World

HI-2 has seen a rise in overall services exports since 2009, boosting state economic growth and jobs, and contributing to the overall U.S. services trade surplus of \$260 billion in 2018.

The U.S. services industries are the most competitive and innovative in the world. They provide new economic opportunities and contribute to the successful production of manufacturing and agriculture in the United States and abroad.

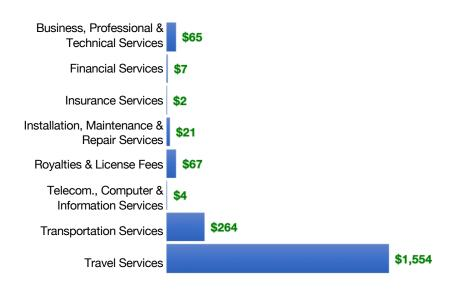
2009	2018
\$1.1 billion	\$2.0 billion

HI-2 Services Exports



HI-2 Services Exports Support 17,100 Jobs

HI-2 Services Exports by Sector, 2018 (\$ millions)



^{*} Sources: National data from the U.S. Bureau of Economic Analysis, state export and jobs data from The Trade Partnership. Copyright 2020. The Coalition of Services Industries. All rights reserved.

HI-2 Services Exports to Select Countries, 2018

To China: \$190 million in services exports

supporting 1,680 jobs

To Canada: \$201 million in services exports

supporting 1,720 jobs

To Mexico: \$181 million in services exports

supporting 1,620 jobs

\$70 million in services exports To Korea:

supporting 660 jobs

To Japan: \$131 million in services exports

supporting 1,050 jobs

To EU: \$315 million in services exports

supporting 2,700 jobs

\$145 million in services exports To UK:

supporting 1,250 jobs

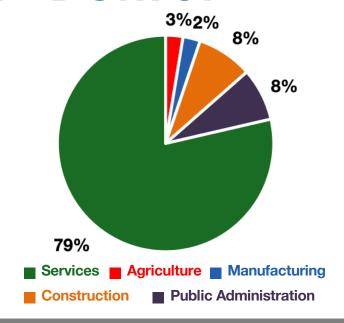
For more information on all fifty states, please visit servicescoalition.org/exports or contact admin@uscsi.org

Hawaii's 2ND DISTRICT

Services Fuel U.S. Jobs and Growth

Services fuel America's economic growth and jobs, generating more than 77 percent of employment in the United States and 68 percent of GDP. Services are a major component of the manufacturing and agricultural sectors, and they boost the competitiveness of those sectors.

In HI-2, services accounted for 79 percent of all jobs in 2018. The top services sector for employment was educational services, and health care and social assistance, which alone employed 64,100 HI-2 workers.



HI-2 Services Industries Employ 256,600 Workers

HI-2 Jobs by Sector and Services Subsector, 2018

Agriculture, Forestry, & Mining	8,490
Construction	27,200
Manufacturing	8,420
Public Administration	25,700
Total Services	256,600
Wholesale Trade	6,310
Retail Trade	37,500
Transportation, Warehousing, & Utilities	18,100
Information	4,480
Finance, Insurance, & Real Estate	20,300
Professional, Scientific, & Management	33,800
Education, Health Care, & Social Assistance	64,100
Arts, Entertainment, Accommodation, & Food	57,900
Other Services	14,100